# **UNIVERSITI SAINS MALAYSIA**

ANITUANKUS

# USM INTERNATIONAL STUDENT PASS GUIDELINE (FULL-TIME STUDENT)

#### VISA OFFICE CONSULTATION HOURS:

SUNDAY - THURSDAY 8.30 AM – 4.30 PM

### For Further Enquiries, Please Contact +609 - 767 2385 / 2381

email: visakck@usm.my nesha@usm.my Content of Booklet This booklet was made in order to give information to international students at Universiti Sains Malaysia. The booklet is consists of **HOW TO GET A STUDENT PASS & FAMILY PASS** with details required needed for the visa processing. Hopefully this book will be useful as a guideline for an international students at Universiti Sains Malaysia pertaining to visa matters.

# Table of Content

HOW TO ENTER MALAYSIA	1
<b>STUDENT PASS</b> How to get a student pass How to extend a student pass Steps to renew/extend student pass	5 7 20 22
FAMILY AND DEPENDANT PASS How to get a dependant pass	23
TRANSFER AND CANCEL STUDENT PASS	25
VARIATION AND PROGRESSION	26
RENEW IKAD AND INSURANCE CARD	27

# How to enter Malaysia as a student



To obtain a Malaysian student visa you will first need to apply for a Student Pass via the Education Malaysia Global Services. Once you have an approved provisional Student Pass you will be issued a student visa upon your point of entry into Malaysia. You will receive a full Student Pass once in the country. Applicants need to apply for the eVAL (e-Visa Approval Letter) via the Education Malaysia Global Services (EMGS) online application website: https://educationmalaysia.gov.my 3 months before making arrangement to travel to Malaysia or for registration.

The Immigration Department of Malaysia requires students from certain nationalities to apply a Single Entry Visa (SEV) from authorised Malaysian Embassy at the students' home country. In order to do so, students are required to obtain an **electronic Visa Approval Letter (eVAL)** prior their visit to the Malaysia Embassy.

There are also Nationalities who may directly enter Malaysia without Single Entry (SEV) but student are required to obtain the electronic Visa Approval Letter (eVAL) prior arrival to Malaysia. Student are highly advise to present the eVAL & offer letter upon arrival at Immigration Counter (Entry Point/Airport) to get a special pass of entry.



### Application of single entry visa to Malaysia

Once your application at EMGS is completed and Electronic Visa Approval Letter (eVAL) has been approved by Malaysian Immigration Department, Please **DOWNLOAD** and **PRINT** your eVAL from your application status via EMGS website. Effective 15 October 2017, original VAL will not be required to obtain your Single Entry Visa (SEV) from the Malaysian Embassy.

Students from **non-visa required** countries such as Commonwealth Countries can proceed to enter Malaysia by producing the eVAL upon arrival. Print your **eVAL and offer letter in colour** to present to Immigration counter at Kuala Lumpur International Airport (KLIA) upon arrival.

(United Kingdom / Netherland/ Finland/ USA/ Canada/Brunei/Tanzania/Lithuania/Denmark/ Norway and Australia)

Sample of eVAL f	or New STUDENT
JABATAN IN/GREEEN INLA/129A (SEMENTERAN CALAB NEODER) UNIT PAS PELAJAR, EMOS CYEERJAYA Rakudana Vira, Pac Dan Infernet No.3569, APRO 2, BUNQU-VN INERCU MOA JALAN TENNOKKAT 7, 8000 CYEBERJAYA         Sement Fash Bundu Status Jalan Tennokkat 7, 8000 CYEBERJAYA	JABATAN BIGIRESEN KALAYTAA JAENEN/TEMAR DALAM KOGER UAT PAR PELANE KOKAS CYRENJAYA BAHASIM VAN JANG DAN HERMIT NO 3555, AANG J, BAHGUINAN MIRCU NGA JALAN TERNORIJAY 7, 40000 CYBERJAYA
LU ZXUAN COL RVETSDT SAMS MALAYSA (USM) COL RVETSDT SAMS MALAYSA (USM) MADEN GELOOR 11000 PULAU PRIANS Deer Schladen, *C700012830*	UNIVERSITY SAME MALAYEM (USM) KANYIS (TAMA, USM WYCY, GLOBOR YMCY, GLOBOR YMCY, GLOBOR YMCY, GLOBOR YMCY, GLOBOR YMC, GLOBOR Y
41,	Pesspert No. 122 19-3 Rationality (CHINA Course : Ch. OR OF SCIENCE (HOUSENG, NUM.DING AND PLANKING) (HONOURS)
We are pleased to inform you that immigration Dreal. In a piproved your student pass application as follows: Name Of Student: 1201704. Nationally: CFN Course: SAFYEE: SCIENCE (HOUSING, BUILDING AND PLANNING) (HONOURS) (CC 1112, TON SMANGEMENT) (SCIENCE (HOUSING, BUILDING AND PLANNING) (HONOURS) (CC 1112, TON SMANGEMENT) (SCIENCE (HOUSING, BUILDING AND PLANNING) (HONOURS) (CC 1112, TON SMANGEMENT) (SCIENCE (HOUSING, BUILDING, AND PLANNING) (HONOURS) (CC 1112, TON SMANGEMENT) (SCIENCE (HOUSING, BUILDING, AND PLANNING) (HONOURS) (CC 1112, TON SMANGEMENT) (SCIENCE (HOUSING, BUILDING, AND PLANNING) (HONOURS) (CC 1112, TON SMANGEMENT) (SCIENCE (HOUSING, BUILDING, AND PLANNING) (HONOURS) (CC 1112, TON SMANGEMENT) (SCIENCE (HOUSING, BUILDING, AND PLANNING) (HONOURS) (CC 1112, TON SMANGEMENT) (SCIENCE (HOUSING, BUILDING, AND PLANNING) (HONOURS) (CC 1112, TON SMANGEMENT) (SCIENCE (HOUSING, BUILDING, AND PLANNING) (HONOURS) (CC 1112, TON SMANGEMENT) (SCIENCE (HOUSING, BUILDING, AND PLANNING) (HONOURS) (CC 1112, TON SMANGEMENT) (SCIENCE (HOUSING, BUILDING, AND PLANNING) (HONOURS) (CC 1112, TON SMANGEMENT) (SCIENCE (HOUSING, BUILDING, AND PLANNING) (HONOURS) (SCI 112, TON SMANGEMENT) (SCIENCE (HOUSING, BUILDING, AND PLANNING) (HONOURS) (SCI 112, TON SMANGEMENT) (SCIENCE (HOUSING, BUILDING, AND PLANNING) (HONOURS) (SCI 112, TON SMANGEMENT) (SCIENCE (HOUSING, BUILDING, AND MANGEMENT) (SCIENCE (HOUSING, BUILDING, AND MANG	Whe headward County
	Plasse loave a SINGLE ENTRY VISA for the above applicant, quoting the reference number above.
For Immigration dearance, you are required to produce this letter upon animal.     Payment for processing fee, Student Pass and Visa are:         4.1. Student Pass - RM 0000 a year or part of year.         4.2. Visa I ReeEmbry Visa - According to country(not exceeding ISM 50.00)	Sinearely, Constant of Ital Plans and Remot Diversion for Director General of Invergradion MML-XYER or SLA
5. This letter is valid for six (6) months from the date of issuance. Thank you and have a pleasant journey to Malaysia.	The following conditions shall apply in respect of this letter: 1. This letter does not grant a valid day to the applicant in Makrysa. The applicant must have a valid press and/orsel in the found methods advantion methods were applied and the applicant in the advantage of the integration. The advantage of the
Sinonely,	<ol> <li>The applicant shall not engage in any education institution other than specifically described above. Should there he any changes in the applicant's hurden or courses, the education institution is required to apply for a new Student Pase at Introjection Department of Mature through Thatactor Measure (Stude Sankos (SMS3).</li> </ol>
Director Of Vos. Pass and Permit Division for Director General of Inmigration MALAYSIA	<ol> <li>Upon complete integrate instantion integrate instantion and excel activities.</li> <li>Upon complete information integrate instantion, the substantion institution shall inform throughastion. Department of Malagnite to cancel the fluctuate Plane, and the possible for instantion and the possible for the substantiation of the possible for the poss</li></ol>
PAGE 1 – DETAILS PAGE	PAGE 2 - EMBASSY INFORMATION ( PIACE TO OBTAIN SEV)

#### 2

Students from visa required/non-visa equired countries with a Malaysian Embassy or Consular Representative in your country MUST obtain the Single Entry Visa (SEV) prior to their entry into Malaysia. Students need to print the eVAL in colour and bring along the eVAL to the Malaysian Embassy or Consular Representative (addressed in the eVAL) to apply for the SEV. Please ensure the Embassy writes down the Reference Number (BVP/STU/14XXX/E1000XXXXX1/) into your printed eVAL stating your SEV. Students from visa/non-visa required countries without a Malaysian Embassy or Consular Representative are permitted to enter without a Single Entry Visa (SEV) but MUST present the eVAL upon entry and obtain the Visa on Arrival (VOA) at Kuala Lumpur International Airport (KLIA) OR Penang International Airport (PIA). For KLIA, please proceed to counter 17 & 18 at Arrival Hall, Level 3 KLIA to obtain VOA stamp You are required to pay MYR20.00 for


(Yemen,Palestine,Iraq,Somalia,Chad,Libya, and Syria)

fees to obtain your VOA stamp).

USM wishes to advise you that the information on visa requirements given is intended as a guide only. For more accurate and up-to-date information on the visa requirements, you are advised to contact the Malaysian Embassy/High Commission/Consular Representative in your country. If your country does not have a Malaysian Consular Representative please contact the nearest Malaysian Mission for further advice.



Sample of Single Entry Visa (SEV) Stamp



Sample of Single Entry Visa (SEV) Sticker

STATE OF LIN 121 /14324 TE7010 TATE OF LIBYA VISAS 24 CIA SA ON ARRIVAL [Section 2(1), Pausport Act 1000] EEN AT MALAYSIA (behavior) 13 JAN 2020 THEMIGRATION Dete: 1 3 JAN 2020 Good for a SUMLER JOINDARY to Malaysia. Duration of stay not to easy ad 30 ) days from the date shown above provided this passport To report o PENANG hifey sinte. for adil not be granted For Visa / Classronce ED TO ENGAGE IN ANY EMPLOYMENT STORIAL OCCUPATION IN MALAYSIA .... ATTAC AN AN AN AN A A

Sample of Visa on Arrival (VOA) Stamp

Student Visa

# How to get a student pass

As a new international student, you need to apply for the student pass before making arrangements to travel to Malaysia for your registration. Please note that you need to apply for the student pass at least **THREE (3) MONTHS BEFORE** the commencement of your studies.

# You can only apply AFTER you have received your offer letter from the institution and can contact them for more information about the application



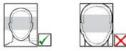
No	Documents	Remarks
1.	Offer Letter	Original or copy of offer letter
2.	Photo	1 passport size photograph with WHITE background (35mm x 45mm). Please refer to the Photo Requirement Guidelines in next page.
3.	Passport	Passport copy: (i) Passport data page (bio-data page) (ii) All pages with visa information (iii) Observation page (showing any extensions, clarifications
4.	Academic Certificates	A copy of the Academic Certificates. You can check the requirement provided by your home institution.
5.	Academic Transcripts	A copy of the Academic Transcripts. You can check the requirement provided by your home institution.
6	Health Declaration	You will be required to fill up and submit a copy of the health declaration form to apply for a student vis in Malaysia. If you are making an online application, you are required to upload the scanned copy of the form. Download the Health Declaration Form at <a href="https://visa.educationmalaysia.gov.my/media/docs/">https://visa.educationmalaysia.gov.my/media/docs/</a> Lampiran B Health Declaration Form For Applicant.pdf
7.	Letter of Eligibility (LOE)	Applicable for candidates from Iran only. USM will request from the Embassy of The Islamic Republic of Iran in Kuala Lumpur, Please e-mail the following documents to visa@usm.my and include the e-mail subject: LOE APPLICATION ( <your name="">). (i) Copy of Offer Letter (ii) Copy of All Passport Pages (iii) Copy of Academic</your>
8.	No-Objection Certificate (NOC)	Applicable for candidates from Sudan only. USM will request from the Sudanese Embassy in Kuala Lumpur. Please e-mail the following documents to visa@usm.my and include the e-mail subject: NOC APPLICATION ( <your name="">). (i) Copy of Offer Letter</your>

#### PASSPORT PHOTO GUIDELINES

Please find below the photo guidelines for submitting a passport photo to EMGS. Kindly note that this is important since the same picture will be used on the Immigration System as well as printed on the iKad.

You are requested to adhere to the guidelines below to avoid any delay in processing as well as avoiding any untoward issues with law enforcement officials checking the iKad.

- 1. In colour and identical, not black and white.
- 2. Taken against a WHITE background.
- Your photos must be professionally printed and 45 millimetres (mm) high x 35mm wide. Please do not use photos that have been cut down from larger pictures. In the examples below, the one on the left shows the correct proportions. The image on the right shows incorrect proportions.



4. When scanning and uploading the passport picture online please ensure that there is no white border surrounding the photo as this may affect the dimensions of the image. Therefore, please remove the white border before uploading the student's picture. In the examples below, the one on the left shows the correct proportions. The image on the right shows incorrect proportions.





- Free from reflection or glare on spectacles, the frames of which must not cover the eyes. We recommend photographs without spectacles to avoid the risk of rejection because of glare or reflection.
- Because clothing is visible in the passport photo, subjects should be careful to wear something modest. A conservative top is best. Do not wear something with open shoulders (such as a tank top).
- 7. Free from shadows.
- 8. Digital enhancements or changes are not acceptable.
- Taken with the eyes open and clearly visible (with no sunglasses or tinted spectacles, and no hair across the eyes) - if possible.
- 10. With the subject facing forward, looking straight at the camera.
- With a neutral expression with the mouth closed (no grinning, frowning or raised eyebrows).
- Of each person on their own (no objects such as dummies or toys, or other people visible).
- 13. Taken with nothing covering the face.
- 14. In sharp focus and clear.
- 15. Free from "redeye".

4.5 cm

- Taken of the full head, without any covering unless worn for religious or medical reasons.
- Make sure the facial features are clearly visible, from the bottom of the chin to the crown of the head.
- Printed professionally or taken in a passport photo booth. Photos printed at home are unlikely to be of an acceptable standard.





- Taken in front of a plain white background only
- Clear and sharp
  - Taken with a neutral facial expression, mouth closed





Colour background



Wearing something modest



Smiling with teeth showing

6

## How to apply for a student visa

Make an online application through EMGS

# Education MALAYSIA

### HOW TO APPLY FOR STUDENT PASs THROUGH EMGS WEBSITE

New students who need to apply your student pass directly through the Education Malaysia Global Services (EMGS) website, please lease log on to the public portal at <u>http://educationmalaysia.gov.my/student-passapplication.html</u> and complete the application form. **Any incomplete application cannot be processed.** 



#### **Creating an Account**

If you have not created an account, you can register your account before proceeding with the application.

7

#### Login or Create an Account





- 2.1 Students need to complete the application form upon log in.
- 2.2 Complete the relevant fields and upload all required documents into the system. All supporting documents must in PDF format and the file size must not exceed 500KB.
- 2.3 Select "Public Higher Educational Institution" for Institution Type.

- Please Select	,
Please Select	
Private Higher Educational In Public Higher Educational Ins	

2.4 Select the Institution Name according to the campus in your Offer Letter

Please select "UNIVERSITI SAINS MALAYSIA (USM) (HEALTH CAMPUS, KELANTAN)" for Health Campus.

#### **\*Institution Name**

UNIVERSITI SAINS MALAYSIA (USM - HEALTH CAMPUS)

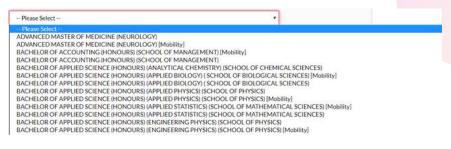
2.5 Select the **Year of Intake** as stated in your Offer Letter.

Please Select	
Please Select	
2020	
2021	
2022	
Please Select	

2.6 Select the **Month of Intake** as stated in your Offer Letter. For Research Mode offer, please select the month of intake one (1) month prior to your registration date.

- Please Select -	
- Proces Select - January January March April May July July July August September October November December	

2.7 Select the **Course Name** according to the **Programme Level** stated in your offer letter (Bachelor/Master/ Doctor of Philosophy) or **Mobility Programme** (1-2 Semester Exchange / Internship/ Short Term/ Research Attachment) stated in your Offer Letter.



- 2.8 Once you have selected the Course Name, the **Course Duration of Study** (months) and **Course Level** will be selected automatically.
- 2.9 Upload the **Applicant Photo** (3.5 x 5 cm) by clicking "Choose File".

Applicant P	hoto (3.5 x 5 cm)*
Choose I	File to file chosen
Allowed file	extensions to upload ipg
Maximum in	mage width: 217 px.
Maximum in	mage height: 310 px.
Maximum fi	le size: 73 KB

2.10 Enter your name as it appears in the Machine Readable Zone (MRZ) of your passport.



9

#### Eg: KENTESTER TED

2.11 Select your Gender, Place/Country of Birth and Date of Birth.

Applicant Gender*	
Male	
E Ferrale	
Applicant Place / Country of Birth*	
- Please Select -	
Applicant Date of Birth (dd/mm/yyyy)*	

2.12 Select the nearest embassy where you can obtain the Single Entry Visa (SEV).

- Please Select	,
- Please Select -	
United Arab Emirates, Abu Dhabi	
United Arab Emirates, Dubai	
Argentina, Buenos Aires	
Australia, Canberra	
Australia, Perth	
Australia, Melbourne	
Austria, Vienna	
Belgium, Brussels	
Bangladesh, Dhaka	
Bahrain, Manama	
Bosnia and Herzegovina, Sarajevo	
Kosovo, Pristina	
Brazil, Brazilia	
Brazil, Chacara	
Brunei, Brunei	
Canada, Ottawa	
Canada, Vancouver	
Switzerland, Geneva	
Switzerland, Berne	

2.13 Select your **Nationality and Travel Document Type**. Normally applicant will hold an International Passport unless otherwise.

Applicant Nationality*	
- Please Select -	
Travel Document Type"	
- Please Select -	,
- Please Select -	
INTERNATIONAL PASSPORT	
DIPLOMATIC PASSPORT OFFICIAL PASSPORT EXEMPTION ORDER	

2.14 Enter your **Passport Number** for Travel Document Number. Select the **Country for Travel Document Place / Country of Issue.** Enter the **Issue and Expiry Date of your passport** for **Travel Document Issued On and Travel Document Valid Until.** 

Travel Document Number*	
Maximum number of characters: 16	
Travel Document Place / Country of Issue*	
– Please Select –	
Travel Document Issued On (dd/mm/yyyy)*	
Travel Document Valid Until (dd/mm/yyyy)*	
Travel Document Valid Until (dd/mm/yyyy)*	

2.15 Select the **Insurance package** according to your preference. learn more about the health insurance options offered through

https://visa.educationmalaysia.gov.my/guidelines/insurance.html

Please Select	() <del>.</del>
Please Select	
AXA 550 RM20k 1-Month Age 12 to 65 +MYR45.84	
AXA 550 RM20k 2-Month Age 12 to 65 +MYR91.67	
AXA 550 RM20k 3-Month Age 12 to 65 +MYR137.50	
AXA 550 RM20k 4-Month Age 12 to 65 +MYR183.34	
AXA 550 RM20k 5-Month Age 12 to 65 +MYR229.17	1
AXA 550 RM20k 6-Month Age 12 to 65 +MYR275.00	
AXA 550 RM20k 7-Month Age 12 to 65 +MYR320.84	
AXA 550 RM20k 8-Month Age 12 to 65 +MYR366.67	
AXA 550 RM20k 9-Month Age 12 to 65 +MYR412.50	
AXA 550 RM20k 10-Month Age 12 to 65 +MYR458.34	
AXA 550 RM20k 11-Month Age 12 to 65 +MYR504.17	
AXA 550 RM20k 12-Month Age 12 to 65 +MYR550.00	
AIA Silver540 RM20k 1-Month Age 16 to 60 +MYR45.00	
AIA Silver540 RM20k 2-Month Age 16 to 60 +MYR90.00	
AIA Silver540 RM20k 3-Month Age 16 to 60 +MYR135.00	
AIA Silver540 RM20k 4-Month Age 16 to 60 +MYR180.00	
AIA Silver540 RM20k 5-Month Age 16 to 60 +MYR225.00	
AIA Silver540 RM20k 6-Month Age 16 to 60 +MYR270.00	
AIA Silver540 RM20k 7-Month Age 16 to 60 +MYR315.00	

2.16 Select **"JABATAN IMIGRESEN NEGERI KELANTAN"** for Sticker Pass Fees. Please note that the fee is payable directly to the Immigration upon obtaining the sticker pass after the Supporting Letter is issued by EMGS.

*Obtain Student Pass Sticker from	
Please Select	~
Please Select	
JABATAN IMIGRESEN NEGERI KELANTAN (payable directly to Immigration)	
Please Select	~

2.17 Once you have selected **"JABATAN IMIGRESEN NEGERI KELANTAN"**, the **Visa Fees** section will be selected automatically to **"Obtain Student Pass Sticker from** Immigration".

Visa Fees*	
Obtain Student Pass Sticker from Immigration	

2.18 Select "1-year, courier to institute +RM60.00" for iKad. Please note that all documents must be couriered to USM.

•
· · · · · · · · · · · · · · · · · · ·

2.19 Select **"Public University Clinic"** for **Medical Screening** At. Please note that you will need to undergo a medical screening at (USM Clinic) to verify your Medical Report upon registration.

edical Screening At*	
- Please Select -	•
Qualitas Panel Clinics +RM250.00 Public University Clinics	
- Please Select -	

2.20 Select "Courier to Institute +RM10.00" for Supporting letter Delivery Method. Please note that the document above must be couriered to USM.

- Please Select	
- Please Select	
Collect at EMGS	

2.21 Upload the files by clicking "Choose File" for Offer Letter, Passport Data Page, Academic Certificates and Health Declaration



#### 2.22 Once you have completed the required fields, click "Apply Now".

* Recurred Fields	
All the fees listed (with the exception of the Student Pass and Multiple Entry Visa Fees) will be charged a 6% Goods and Service Tax (GST) with effect from 1st April 2015.	
RM1,470.00	
	Apply Now
	N


2.23 You will then be required to confirm your application details. Click "**Next**" to proceed after reviewing the details and required payment amount. Please note that there will be a 6% Malaysian Government Tax charged on the application.



2.24 Enter the required details in the **Billing Information** tab and click **"Continue"** to proceed.

First Name 1	Last Name *	
onquary		
ddress <sup>1</sup>		
ity '	State, Province	
p:Postal Code *	Country *	
elephone '	Fax	
		* Reported Factor

2.25 Select the **Payment Method** and click **"Continue"** to proceed. You are advised to pay online directly to EMGS by Credit Card. Please note that choosing the option to pay through USM might cause a delay in your visa application.



Please follow the instructions and make exact payment based on the amount mentioned in the EMGS portal. We highly recommend that you choose the payment option using:

i. Credit Card direct to EMGS (this method will expedite your eVAL process) ii. Telegraphic transfer directly to EMGS (International Bank Transfer or Funds transfer directly to EMGS can be performed from your International or local bank through this bank account details):

Account Name:	EMGS Escrow Account 1
Account Number:	514057662341
Swift Code:	MBBEMYKLXXX
Bank:	MALAYAN BANKING BERHAD (MAYBANK)
Bank Address:	Ground & Mezzanine Floor,Bangunan UTMSPACE, 195A, Jalan Tun Razak, 50450 Kuala Lumpur

iii. Pay through institution (Universiti Sains Malaysia - USM )

**Notes :** Those chosen the payment method other than credit card and application has been paid by Telegraphic transfer or Local Bank Transfer please email to us (Institution) the copy of proof of payment slip/receipt so that USM can send it to EMGS for Immediate process. (EMGS will take approximately 3-5 working days to verify the payment until it receive by EMGS.)

2.26 Check and verify the total figure. Please note that there will be a 3% surcharge added to the total amount requested for your application if you are paying online using your Visa or MasterCard.

Total (excluding Service Tax)	MYR1,640.00
Service Tax payable @ 6%	MYR94.20
Total Amount Payable	MYR1,734.20

2.27 Verify your application details in the **"Application Review"** tab. Read the Terms and Conditions and click "Submit Application" after selecting the checkbox to confirm that you consent to the processing of your personal data by EMGS. Please note that you will not be able to proceed without providing your consent.

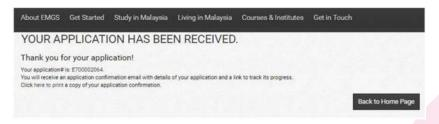
14

I consent to the processing of my personal data in accordance with the Privacy Policy above which I confirm I have read and accepted.

☑ I have read and agree to the Terms and Conditions to apply for a Student Pass Application.

Edit Your Application

2.28 Once payment is complete, you application will be submitted to EMGS for processing and you will receive the notification below with your application number for your reference. An e-mail with the application details and the payment confirmation will also be sent to the e-mail address you used to register.



2.29 Any additional document required for your application, EMGS will notify you by email and submit all the required to Visa office USM Health Campus for us to facilitate the submission to EMGS (additionaldoc@emgs.com.my)

For any enquiries rel	ating to the STARS System, kindly contact EMGS on the contact
	details' below:
Telephone No.	+603-2782-5888
Fax No.	+603-2711-8533
<b>Operating Hours:</b>	Daily 9.00 am to 8.00 pm including public holidays
E-mail :	enquiry@emgs.com.my

### CHECK YOUR VISA APPLICATION STATUS

You may check the status of your visa application [after two weeks (time to time) of payment submission] via <u>https://educationmalaysia.gov.my/emgs/application/searchForm/.</u>

Student Visa	Check Application Status
Apply Student Visa Online	OHCK APPLICATION STATUS Travel Document Number 1
Track My Application	Passport number
Calculate Application Fees	Nationality '
	•
	I confirm that I have read and agree to the Imm and Conditions for using this feature and I consent to the processing of my personal data in accordance with the Privacy Policy."
	* Required Fields

Alternatively, you may also track your application status from your smartphone by downloading the EMGS Mobile App.





Once your application for **Electronic Visa Approval Letter (eVAL)** has been approved by Malaysian Immigration Department, **PLEASE download** your **Electronic Visa Approval Letter (eVAL)** from your application status via EMGS website, effective from October 15, 2017 original VAL will not required to obtain your SEV –Single Entry Visa from the Embassy. Then apply SEV and VOA. You can see the instruction on page 2

For your Information, eVAL validity is only for 6 months. **MAKE SURE you make an** arrangement to travel to Malaysia for registration within the validity of the eVAL

At the moment, student application **status at EMGS is 80% complete**. The remaining 20%, **student need to submit all documents required to the Visa Office, USM** after registration to get an endorsement of student pass sticker from Penang Immigration Department.

#### **Application Status**

	Summary	
80%	Full Name: Travel Document Number: Application Number: Application Type Application Status: eVAL: 2 Download	SAMPLE
	Arrival Guide to Malaysia: C Download Note: Currently, the International Student Arrival Centre (ISA (KLIA)).	C) is only available at the Kuala Lumpur International

5 ON ARRIVAL IN MALAYSIA

Once you have arrived in Malaysia, you will need to go to the immigration counter at the port of entry and receive an endorsement stamp (entry stamp). Please ensure that the endorsement stamp given is for 30 days from the date of entry. (Make sure you check the stamp given in your passport is the right stamp NOT a VISIT PASS before leaving the Immigration counter.) **PLEASE MAKE SURE** to show/present your **eVAL copy, USM offer letter and passport** to the immigration officer upon arrival. Student enter Malaysia with eVAL approval and given a VISIT PASS is unable to process the student pass sticker endorsement from the Immigration department facilitate by the institution. It is important that you inform the Visa Office, USM **Health Campus** if you receive an endorsement stamp less than 30 days or wrong stamp (VISIT PASS). If you fail to inform the USM Visa Unit as soon as you enter the country, you may overstay your visa and be required to pay further fees or be refused leave to remain by the Immigration Department.

Therefore, **within the first week** of your arrival, you need to complete the processes below before getting the endorsement of Student Pass.



**Undergo a medical check up** / **screening** at USM CLINIC. The examining doctor will certify and issue a certification letter if you a FIT OR NOT FIT TO STUDY ( result will be out within 2-3 days after your medical screening)

Report and register yourself to Institute of Postgraduate Studies (for postgraduate student) or Student Admissions Section, Academic Management Division (for undergraduate student).





Submit the following documents to the respective departments to facilitate with your Student Pass Sticker.Visa Office, Registrar Department, KELANTAN for student enroll at Health Campus, Kubang Kerian, KELANTAN

The respective departments will submit the required documents to EMGS for Supporting

 Proof of registration (Student profile provided by IPS/Student Admission Section).
 Copy of your VAL.
 Copy of your Passport Details page.

- 4.Copy of your Entry Stamp.
- 5.Copy of your SEV/VOA.
- 6.Certification Letter from USM Clinic





After you have done the processes, submit your passport to Visa Office, IMCC **Health Campus** to get **the endorsement of Student Pass**. It normally takes approximately 7-10 working days. Visa office will call you when your passport is ready for collection.



#### Sample of the endorsement of Student Pass

**IKad & Insurance Card** will be issued 2 weeks after student pass endorsement. Student can collect at Visa Unit



Sample of IKad



**AIA Insurance Card** 



HongLeong Insurance Card





**AXA Insurance Card** 

**MSIG Insurance Card** 

Samples of Insurance Card

# How to renew a student pass

#### VISA RENEWAL SUBMISSION **MUST BE SUBMITTED 3 MONTHS BEFORE** THE EXPIRED DATE OF CURRENT VISA

Submission LESS THAN 1 MONTH WILL BE CHARGED A PENALTY OF RM200 & a Special Pass RM110 (valid for 14 days, 21 days, OR 30 Days subject to Immigration Approval)

until we complete the renewal process. **Only 2 Special Pass** maximum Issued by Penang Immigration of each submission/application



#### Extension of Student Pass / Visa for Post Graduate Student

No.	Documents Required	Quantity
1.	i. Confirmation Letter From IPS	1 copy
	ii. Overall Letter From IPS	
	iii. Offer Letter	
2.	Photocopy of passport	1 set
	i. Detail page	
	ii. Latest Visa	
	iii. Latest Date of entry	
3.	Insurance Coverage (MUST BE VALID 1 YEAR)	1 copy

**PAYMENT METHOD** 

#### Bank Transfer EMGS Escrow Account : 514057662341 MAYBANK

#### \*For student age below 60 years old with insurance

PROCESSING FEE → RM218.40 (with own insurance) PROCESSING FEE + INSURANCE (HLMT) → RM618.40 or PROCESSING FEE + INSURANCE (AIA) → RM758.40 For student age above 60 to 65 years old with insurance

PROCESSING FEE + INSURANCE (AXA) → RM768.40

#### Extension of Student Pass / Visa for Undergraduate Student and Intensive English Program (I.E.P.)

No.	Documents Required	Quantity	Remark (/)
1.	Photocopy of passport i. Detail page ii. Latest Visa iii. Latest Date of entry	1 set	
2.	Previous offer letter from Admission Unit (Degree/ I.E.P) - Confermation letter (From Data & Record Unit)	1 set	
3.	Latest Academic Transcript and Student Profile from Campus Online (For degree Student only)	1 set	
4.	Student Attendance Letter from School/Faculty	1 set	
5.	Supporting Letter from School if CGPA below 2.00	1 set	Discuss with visa Staff
6.	Latest Academic Transcript and Certification (For IEP Only)	1 set	
7.	Insurance Coverage (Covering Letter) [ Make sure the insurance duration must be valid 1 year after the expired date of visa]	1 copy	

**PAYMENT METHOD** 

Bank Transfer EMGS Escrow Account : 514057662341 MAYBANK

PROCESSING FEE → RM218.40 (with own insurance) PROCESSING FEE + INSURANCE (HLMT) → RM618.40 or PROCESSING FEE + INSURANCE (AIA) → RM758.40

For student's CGPA/ PNG below 2.00, student can get student pass extension <u>only for 6 months</u>

PROCESSING FEE → RM218.40 (with own insurance) PROCESSING FEE + INSURANCE (HLMT) → RM418.40 or PROCESSING FEE + INSURANCE (AIA) → RM488.40

# **Steps to Renew Student Pass**

### Submit all documents to Visa Unit, IMCC Health Campus

Visa Office will facilitate the process of submission to EMGS through online application. Please check/track your application all the time. If it reaches 40%, you can submit your passport at Visa Office, USM **Health Campus** to process student pass sticker endorsement from **Kelantan** Immigration Department. Process will takes approximately 1.5 months.



#### Submit Your Passport

It normally takes approximately 10 - 14 working days to get an endorsement from immigration.

#### Collect Your Passport

isa office will call you when your passport is ready for collection

IKad & Insurance Card will be issued 2 weeks after student pass endorsement



Collect Your IKad & Insurance



For application of family and dependant pass, USM can only assist with the application after you have **obtain your student pass sticker** 

# \*\*Only Post Graduate Student (Master degree and PHD) Can Bring the Family and entitle for family visa ( Spouse/Childrens/Parent)

#### The Checklist of Dependant Pass Application (New/ Renew)

No.	Documents Required	Quantity	Remark (/)
1.	Photo ( 3.5 cm x 5.0 cm with Blue Background)	1	original
2.	Confirmation Letter from IPS	1	сору
3.	Overall letter from IPS	1	сору
4.	Detail Page and Latest Student Pass/Visa (Student)	1	сору
5.	** All Pages copy of passport – including Empty Pages – (New Application) ** Detail Page and Latest Visa/Pass (Family) – Renew	1	сору
6.	**Marriage Contract (Should be translated in English and verified from Embassy in Malaysia)	1	сору
7.	**Birth Certificate only for children (Should be translated in English and verified from Embassy in Malaysia)	1	сору
8.	Proof of Account Statement REQUIRED from Principal account/Student Minimum RM2,000 and above - latest 3 months transaction/statement* / School letter for children over 7 years old	1	сору
9.	Personal Bond Stamping (with stamp RM10)	1	Original Copy
10.	Declaration Letter of Oath (for dependent age 18 years and below those are not registered as student at any school/institution in Malaysia )		Сору
11.	Family Letter from Your Embassy in Malaysia (if required)	1	Сору
12.	Insurance Coverage (must be VALID) for 1 year	1	сору

#### Please sort the documents according to this checklist number

The New Applicant for Dependant Pass Need to Pay the Processing Fee via Bank Draft

\* The Amount of the Bank Draft to process the Dependent Pass depending on the countries fees.

CIMB BANK CM/B Bark Berind (15/97-9)	Cului Setem Buteh Dibayar No 574452	
574452 055 - 07096 UNIVERSITI SAINS MALAYS - 07096	Taribh 21 Nov, 2019	ACNA Malek Ben anas
Norm PERGAGAN INTGREEN NESERI PULAU PINANGIT Numper Nangina PSIT HUNDRED THIRTY OF DALYs	RM 11111114650.0011111111111111111111	Norme 7897891932222001.377 0145253428
BANKER'S CHEQUE	Choins Choong 0069781 Ministerer Boutpater	-

#### The Example of Bank Draft Front & Back

#### The Amount of the Bank Draft to process the Dependent Pass pe<mark>r passport</mark>

Country	Fees
AZERBAIJAN	RM 630.00
BANGLADESH	RM 630.00
CHINA	RM 650.00
EGYPT	RM 630.00
IRAN	RM 630.00
IRAQ	RM 630.00
INDONESIA	RM 620.00
INDIA	RM 690.00
JORDAN	RM 630.00
LIBYA	RM 630.00
MOROCCO	RM 630.00
NIGERIA	RM 630.00
OMAN	RM 630.00
PALESTINE	RM 630.00
PAKISTAN	RM 630.00
PHILPHINNES	RM 662.00
QATAR	RM 630.00
SAUDI ARABIA	RM 624.40
SOMOLIA	RM 630.00
SUDAN	RM 615.80
SRI LANKA	RM 630.00
USA	RM 602.00
YEMEN	RM 630.00
KOREAN	RM 650.00
CANADA	RM 610.00



# Transfer and Cancel Visa



### Transfer Visa

When you get the new passport, you have to transfer student visa to the new passport

#### **Documents Required**

#### For student

Photocopy of Passport

- Detail page (old & new)
- Latest Visa

### For family

Photocopy of Passport

- Detail page (old & new)
- Latest visa
- Student's detail page
- Student's latest visa

# Processing fee RM 30

The process approximately takes 2-3 working days



### **Cancel** Visa

The Documents Required Depend on Cases (Complete study, withdrawal, change of university/course Level and etc.)

#### **Example of Documents Required**

- 1. Photocopy of Passport (a must)
  - Detail page
  - Latest Visa
- 2. Others documents (release letter, flight ticket, and etc.)

### Processing fee RM 10

The process normally takes 1-2 working days

# Variation and Progression

### Variation



e.g. Degree to Degree either same university or different university



- 1. Offer letter
- 2. Passport copy all pages
- 3. Health Declaration
- 4. Local insurance
- 5. Passport size photograph with WHITE background (35mm x 45mm).
- 6. Academic result (latest semester from previous institution)
- 7. Academic transcript and certificate (latest level)
- 8. Release Letter/Withdrawal Lettter from previous institution



## Progression

#### Changing level of the study

e.g. IEP  $\rightarrow$  Degree, Degree  $\rightarrow$  Master or Master  $\rightarrow$  Postgraduate,



- 1.Offer letter
- 2. Passport copy all pages (2 pages in 1 copy)
- 3. Health Declaration
- 4. Local insurance
- 5. Passport size photograph with WHITE background (35mm x 45mm).
- 6. Academic transcript and graduation certificate (latest level)
- 7. Completion Letter from previous institution

# Renew Ikad and Insurance Card



Ikad and Insurance Card will be valid **ONLY for 1 year**. Student has to renew Ikad and Insurance Card **every year**, even though student gets the student pass more than 1 year. If student does not renew Ikad and Insurance Card, student pass visa **will be cancelled** automatically



#### For Undergraduate Student

- 1. Attendant Letter
- 2. Academic Transcript
- 3. Photocopy of Passport
  - Detail page
  - Latest Visa
- 4. Proof of Payment

#### For Postgraduate Student

- 1. Confirmation Letter
- 2. Overall Letter
- 3. Photocopy of Passport
- Detail page
- Latest Visa
- 4. Proof of Payment

# Processing fee for IKad is **RM 70** excluding Insurance

The process normally takes 2 weeks

### **CONSULTATION HOURS**

### Visa Office, USM Health Campus

SUNDAY - THURSDAY 8.30 AM – 4.30 PM

New student Pass/ Renewal / Mobility / Family Pass

For Further Enquiries, Please Contact:

+609 - 767 2385 / 2381

Mdm. Nuur Hariyaty Mohamad Rasidi (nuurhariyaty@usm.my)

Mr. Nesrudin Zahari (nesha@usm.my)

Official email: visakck@usm.my

CC Manada

â

Mobility & Collaboration Centre

